HARVEST HOA Meeting May 15, 2021

Spring Landscaping

The Elephant in Your Yard-Freeze Damage









- ▶ BE PATIENT Do not cut back too quickly
- Maintain a good agronomic program
- Trim back to living tissue or new buds
- Avoid any new stress on plants





TREE FERTILIZATION



Slow Release

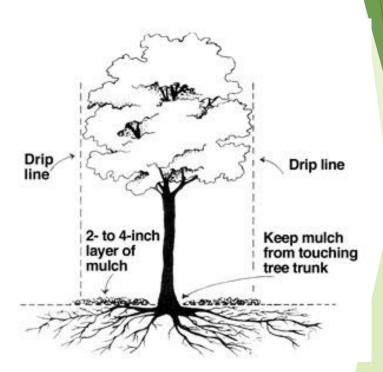
- Provide more uniform growth
- Less likely to burn
- Lasts longer in soil
- Less polluting

What do the 3 numbers on the bag mean?

- **16-4-8**
- ▶ 27-0-2 Scott's Green Max
- **32-0-4**
- ► N = Nitrogen
- ► P = Phosphorous
- ► K = Potassium

When to apply:
April, May and September

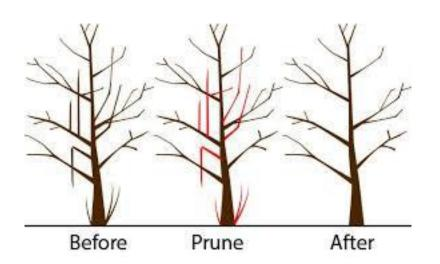




Where to apply FERTILIZER

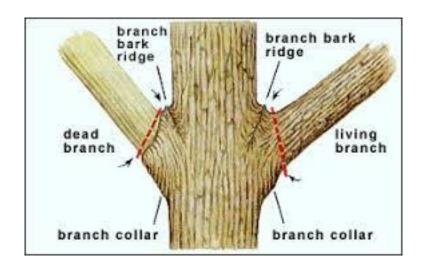
- Apply ½ pound per inch trunk diameter spread evenly from trunk out to dripline of tree
- Water tree thoroughly after applying fertilizer
- Mulch tree ring after fertilization to conserve moisture and better utilization of fertilizer
- Apply a double ground brown or black mulch around the tree
- Tree rings should be no larger than 4 feet in diameter

Correct Pruning of Trees



Remove:

- broken branches
- Sucker growth
- Root sprouts
- Crossover branches



For quicker healing, final cut is at branch bark ridge

BAD NEWS FOR TREES: Monitor tree staking









Correct Pruning of Shrubs:
Pick prune back to new buds or green branches



PRE-EMERGENT WEED CONTROL

- Why use a preemergent
- When to apply a preemergent - May
- Kind of pre-emergent to apply



WATERING

- The irrigation system will be switched to OFF position October through May and the following run times in those months will only apply during periods of drought.
- ❖ FEBRUARY Set to run 1 time every 2 weeks
- **❖** MARCH, APRIL, MAY Set to run 1 time every 7 to 10 days
- ❖ JUNE- Set to run 1 to 2 times per week
- ❖ JULY Set to run 2 times per week
- ❖ AUGUST- Set to run 1 to 2 times per week
- **❖** SEPTEMBER Set to run 1 time per week
- ❖ OCTOBER Set to run 1 time every 7 to 10 days
- **❖ NOVEMBER Set to run 1 time every 2 weeks**
- DECEMBER AND JANUARY Turn Controller OFF

FIRE ANT CONTROL -**TEXAS TWO STEP**

► STEP ONE - Apply a bait
► STEP TWO - Mound Treatment





How to Attract Monarch Butterflies - Plant Milkweed and they will come!





